Eccentric Clamps

23271.0012



Product Description

The eccentric clamp allows clamping with pull-down effect on different workpiece forms at low height.

Material

• Case-hardened steel, case-hardened and blue zinc-plated

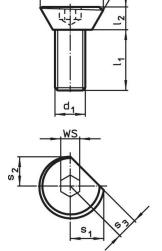
Assembly

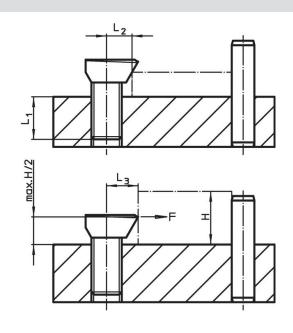
- 1. Manufacture a thread with the corresponding distance L_2 / L_3 to the workpiece.
- Screw in the eccentric clamp at the necessary height and set it relative to the workpiece with its flat side.
- Insert the workpiece and tighten the clamping pin using the internal hexagon.
 The proper tension is achieved after approx.
 1/3 turn.

The threaded hole must be lubricated on a regular basis.

The rotational movement during tightening must always be completed towards the stops in order to prevent the workpiece from turning away from the stops.

Drawing





Order information

Dimensions								L ₂	L ₃	ws	Clamping force	Tightening	I	Art. No.
d ₁	d ₂	l ₁	l ₂	S ₁	S ₂	S ₃			±0.2		max.	torque	_	
												max.		
[mm]							[mm]	[mm]	[mm]	[mm]	[kN]	[Nm]	[g]	
M12	26.1	24	9	13.5	11.6	8	12	10.1	12	8	5.4	44	35	23271.0012

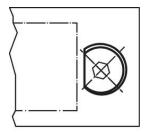


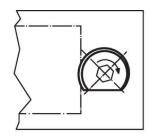
Erwin Halder KG

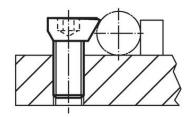
www.halder.com Page 1 of 2

Published on: 10.8.2024

Application example







Compliance

Contains lead - compliant according to exceptions 6a / 6b / 6c.

Contains SVHC substances >0,1% w/w

Contains lead - SVHC list [REACH] as of 27.06.2024.

Contains Proposition 65 substances



Lead can cause cancer and reproductive harm from exposure https://www.P65Warnings.ca.gov/



www.halder.com Page 2 of 2
Published on: 10.8.2024