Mounting Pads 22590.0688



Product Description

Mounting pads can be used as foot or thrust pad. Not parallel bearing surfaces up to 15° degrees can be compensated.

Material

Ball element with bolt

• Stainless steel 1.4305

Lock nut

• Stainless Steel A2, ISO 4032

Pad

• Stainless steel 1.4305

More information

Notes

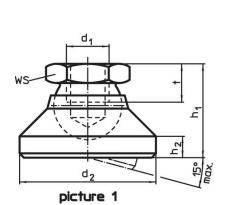
For the versions d_1 = M10 and M12 the lock nut conforms to DIN 934.

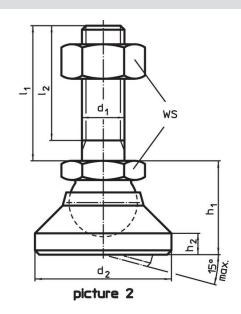


Erwin Halder KG Page 1 of 3 www.halder.com

Published on: 6.4.2024

Drawing

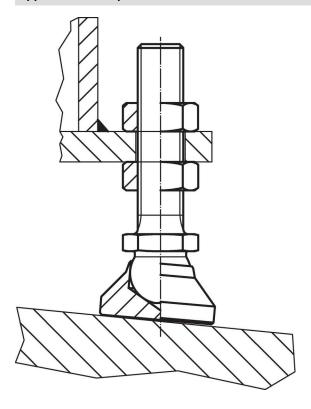




Order information

d ₁	$\begin{array}{c ccccccccccccccccccccccccccccccccccc$					ws	Load capacity for static load max.	max.	ă	Art. No.
[mm]						[mm]	[kN]	[°C]	[g]	
pad and ball element with bolt from steel – picture 2, Stainless steel										
M20	200	60	192.5	42	8	30	44	250	1031	22590.0688

Application example



Compliance

RoHS compliant

Compliant according to Directive 2011/65/EU and Directive 2015/863.

Does not contain SVHC substances

No SVHC substances with more than 0.1% w/w contained - SVHC list [REACH] as of 23.01.2024.

Does not contain Proposition 65 substances

No Proposition 65 substances included. https://www.P65Warnings.ca.gov/

Free from Conflict Minerals

This product does not contain any substances designated as "conflict minerals" such as tantalum, tin, gold or tungsten from the Democratic Republic of Congo or adjacent countries.



Erwin Halder KG

www.halder.com Page 3 of 3

Published on: 6.4.2024